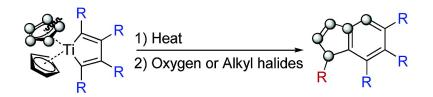


Communication

Formation of Indene Derivatives from Bis(cyclopentadienyl)titanacyclopentadienes with Alkyl Group Migration via Carbon–Carbon Bond Cleavage

Tamotsu Takahashi, Yuichi Kuzuba, Fanzhi Kong, Kiyohiko Nakajima, and Zhenfeng Xi

J. Am. Chem. Soc., **2005**, 127 (49), 17188-17189• DOI: 10.1021/ja0561789 • Publication Date (Web): 17 November 2005 Downloaded from http://pubs.acs.org on March 25, 2009



More About This Article

Additional resources and features associated with this article are available within the HTML version:

- Supporting Information
- Access to high resolution figures
- Links to articles and content related to this article
- Copyright permission to reproduce figures and/or text from this article

View the Full Text HTML





Published on Web 11/17/2005

Formation of Indene Derivatives from Bis(cyclopentadienyl)titanacyclopentadienes with Alkyl Group Migration via Carbon-Carbon Bond Cleavage

Tamotsu Takahashi,*,† Yuichi Kuzuba,† Fanzhi Kong,†,‡ Kiyohiko Nakajima,§ and Zhenfeng Xi*,‡

Catalysis Research Center, Hokkaido University, and SORST, Japan Science and Technology Agency (JST), Sapporo 001-0021, Japan, Peking University-Hokkaido University Joint Lab, College of Chemistry, Peking University, Beijing 100871, China, and Department of Chemistry, Aichi University of Education, Igaya, Kariya 448-8542, Japan

Received September 19, 2005; E-mail: tamotsu@cat.hokudai.ac.jp

Carbon-carbon bond cleavage is a challenging target in organic chemistry.1 A cyclopentadienyl ligand usually acts as an inert ligand toward the C-C bond cleavage on transition-metal complexes. Recently, four examples of the C-C bond cleavage of the cyclopentadienyl ligand have been reported by Rosenthal,² Crowe,³ Stryker,⁴ and our group.⁵

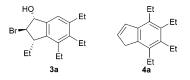
In our reaction, two carbon-carbon bonds of a cyclopentadienyl ligand of titanacyclopentadienes 1 were cleaved into a two-carbon unit and a three-carbon unit, which were converted into a benzene derivative and a pyridine derivative, respectively, when the complexes 1 were treated with nitriles.⁵

During our further study on this reaction, we found a novel type of migration of an alkyl group in the formation of indene derivatives from titanacyclopentadienes. We would like to report here the formation of the indene derivatives 2 from titanacyclopentadienes with unusual migration of an alkyl group to the five-membered ring of the indene derivatives as shown in eq 1.



Heating of 2 mmol of **1a** ($\mathbf{R} = \mathbf{Et}$)⁶ without nitriles at 50 °C in THF for 24 h under nitrogen and the column separation of the products under air surprisingly afforded 2a in 31% isolated yield. When the reaction scale was increased to 10 mmol of 1a for the same reaction, unfortunately, the yield of 2a was very low. This result prompted us to stir the reaction mixture for 12 h under air after heating. The yield of 2a was improved to 35% yield.

To verify the structure of 2a, bromination of 2a and treatment of the brominated product with silica gel were carried out. Bromoindanol 3a was obtained as crystals. X-ray analysis of 3a clearly showed that one of ethyl groups was attached to the five-membered ring, and that there were only three ethyl groups in the six-membered ring of the indane derivative 3a. The usual indene 4a was not obtained in this reaction.7



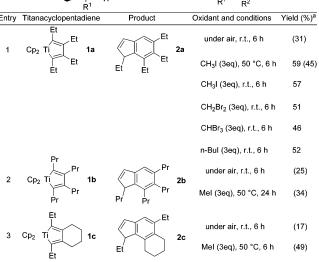
Resulting from the structure of 3a, the indene derivative 2a has one unexpected Et group in the five-membered ring, and three

[†] Hokkaido University.

		1) THF, 50 °C, 24 h	\neg	ĺ
	$\mathbb{Q}^{\mathbb{Z}}$ \mathbb{R}^2 \mathbb{R}^2	2) Oxidant and conditio	ons Y R ¹	Т R
Entry	Titanacyclopentadiene	Product O	xidant and	cor

Table 1. Formation of Indene Derivatives

R¹

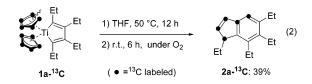


(6)

^a GC yields. Isolated yields are given in parentheses.

Et groups are in the six-membered ring of the indene. For other titanacyclopentadienes, such as 1b and 1c, the same types of indene derivatives were formed with the alkyl group migration in 25 and 17% yield, respectively, after workup under air, as shown in Table 1.

To make clear which carbons in 2a come from the Cp ligand of 1a, ¹³C-labeled titanacyclopentadiene 1a-¹³C was used as the starting material for this reaction.⁴ The ¹³C NMR spectrum of the product 2a-13C showed that those ¹³C-enriched five carbons of the Cp ligand were found in the positions of the indene derivative 2a-¹³C, as shown in eq 2. This clearly indicates that not only migration of an ethyl group but also cleavage of a cyclopentadienyl ligand itself is involved in this reaction.

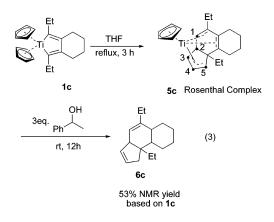


The position of the Cp carbons in 2a reminded us of the Rosenthal's titanium complex $5c^2$ with the similar Cp carbon positions as shown below.

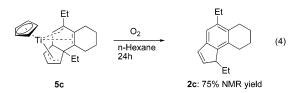
[‡] Peking University. [§] Aichi University of Education.

The difference between Rosenthal complex **5c** and our product **2c**, for example, is the position of the one Et group. In the Rosenthal complex, the fourth Et group is at the bridge-head position. However, in our product **2c**, the Et group is in the five-membered ring of indene **2c**. This prompted us to hypothesize that the dihydroindenyl titanium complex **5c** might be the intermediate of our reaction product **2c**.

Therefore, we synthesized the complex **5c** according to the literature.² Protonolysis of the complex **5c** with α -phenethyl alcohol actually afforded **6c** with one Et group at the bridge-head.



The complex **5c** was treated with oxygen for 24 h. NMR analysis of the resulting mixture showed that the ethyl group-migrated product **2c** was surprisingly formed in 75% yield (eq 4). This clearly indicates that the migration of an ethyl group proceeds after formation of the Rosenthal's complex **5c**.

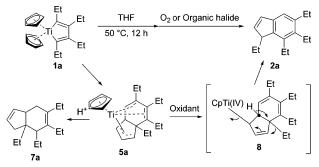


In a similar way, titanacyclopentadiene **1a** was converted to **5a** in 85% NMR yield after heating at 50 °C for 12 h. Protonolysis of **5a** with phenethyl alcohol gave **7a** in 31% yield. The treatment of **5a** under air for 6 h gave **2a** in 54% yield.

From these results, a possible mechanism is shown in Scheme 1. Treatment of a titanacyclopentadiene 1a at 50 °C gives the corresponding dihydroindenyl complex 5a. In the complex 5a, both the diene moiety and allyl moiety of the dihydroindene simultaneously coordinate to the titanium center as shown in the structure of 5c.² The oxidation state of the titanium metal center of the complex 5a is 2. Thus the dihydroindene derivative strongly coordinates to titanium through the diene and allyl moieties. To liberate the diene moiety from titanium, oxidation of titanium is an efficient method. Treatment of the complex 5a with air oxidizes the titanium metal center from 2 to 4, and then, the diene moiety of the diene does not coordinate to titanium metal center in 8. As shown in Scheme 1, a liberated cyclohexadiene moiety is aromatized by elimination of a hydrogen atom, and at the same time, one ethyl group at the bridge-head migrates to the allylic position of allyltitanium, which gives the final product 2a.

According to the proposed reaction mechanism, oxidation is the key step for the migration of the alkyl group. Investigation of the oxidation of 5a with various oxidants suggested that the treatment with alkyl halides is effective. For example, treatment of 5a in situ prepared with 3 equiv of MeI improved the yield of 2a up to 59%.

Scheme 1. A Possible Reaction Mechanism



This method was also useful for **5c**. The product **2c** was obtained in 49% yield.

To check the fate of the alkyl iodide, 1-iodotetradecane was used for the reaction with **5a** in situ prepared from **1a**. When 1 equiv of 1-iodotetradecane was added to **5a** as an oxidant, indene derivative **2a** (31%) was obtained. In addition, tetradecane (60%) and 1-tetradecene (34%) were formed after hydrolysis, respectively, from 1-iodotetradecane. The formation of tetradecane and 1-tetradecene suggests that the oxidative addition of 1-iodotetradecane to **5a** proceeded, and the tetradecyl group was converted into tetradecane and 1-tetradecene on the titanium metal center.

In summary, we found the formation of the indene derivatives from titanacyclopentadienes with unusual migration of an alkyl group by oxidation of a titanium metal center. However, the unusual positioning of Cp carbons in the indene product is still mysterious.⁸ We must await further investigation for clarity of this point.

Acknowledgment. Dedicated to Prof. Ei-ichi Negishi on the occasion of his 70th birthday. Z.X. thanks the National Natural Science Foundation of China (20172003, 20232010, 20328201) and the Major State Basic Research Development Program (G2000077502-D) for partial financial support.

Supporting Information Available: Structure and X-ray analysis data for **3a**, details of the experimental procedure, and analytical data for compounds **2a–c**, **3a**, **5a**, **6c**, and **7a**. This material is available free of charge via the Internet at http://pubs.acs.org.

References

- For general reviews of the C-C cleavage of unstrained organic molecules mediated or catalyzed by transition-metal compounds, see: (a) Takahashi, T.; Kanno, K. Metallocene in Regio- and Stereoselective Synthesis. In *Topics in Organometallic Chemistry*; Takahashi, T., Ed.; Springer: Berlin, 2005; Vol. 8, p 217. (b) Rybtchinski, B.; Milstein, D. Angew. Chem., Int. Ed. 1999, 38, 870–883. (c) Murakami, M.; Ito, Y. In Activation of Unreactive Bonds and Organic Synthesis; Murai, S., Ed.; Springer: Berlin, 1999; pp 97–129. (d) Crabtree, R. H. Chem. Rev. 1985, 85, 245–269.
- (2) Tillack, A.; Baumann, W.; Lefeber, O. C.; Spannenberg, A.; Kempe, R.; Rosenthal, U. J. Organomet. Chem. 1996, 520, 187–193.
- (3) Crowe, W. E.; Vu, A. T. J. Am. Chem. Soc. 1996, 118, 5508-5509.
- (4) (a) Dzwinniel, T. L.; Etkin, N.; Stryker, J. M. J. Am. Chem. Soc. 1999, 121, 10640–10641. (b) Dzwinniel, T. L.; Stryker, J. M. J. Am. Chem. Soc. 2004, 126, 9184.
- (5) (a) Xi, Z.; Sato, K.; Gao, Y.; Lu, J.; Takahashi, T. J. Am. Chem. Soc. 2003, 125, 9568–9569. See also: (b) Kempe, R. Angew. Chem., Int. Ed. 2004, 43, 1463–1464.
- (6) Titanacyclopentadienes 1 were prepared according to the following literature. See: Sato, K.; Nishihara, Y.; Huo, S.; Xi, Z.; Takahashi, T. J. Organomet. Chem. 2001, 633, 18–26.
- Organomet. Chem. 2001, 633, 18–26.
 (7) Rosenthal, U.; Lefeber, C.; Arndt, P.; Tillack, A.; Baumann, W.; Kempe, R.; Burlakov, V. V. J. Organomet. Chem. 1995, 503, 221.
- (8) Mach, K.; Turecek, F.; Antroiusov, H.; Hanus, U. Organometallics 1986, 5, 1215.

JA0561789